

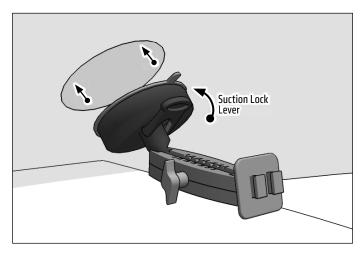
Package Contents:

- (1) RM0802T Windshield Suction Mounting Pedestal 80mm Base
- (1) TABOO1 Slim-Grip® Universal Tablet Holder
- (1) APO20 Optional 90mm Adhesive Dash Mounting Disk

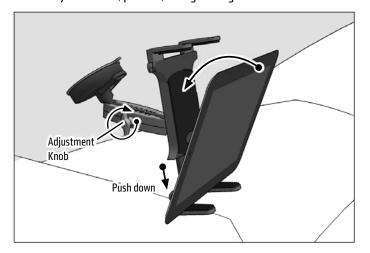
IMPORTANT:

Select the appropriate size support legs and install to holder. For large tablets or devices with cases, use included long support legs.

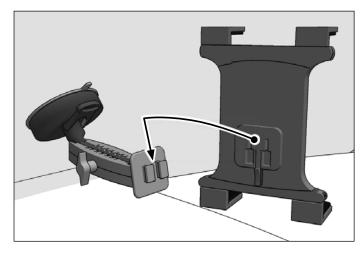
• Attach pedestal to windshield, engage suction lock lever to secure.



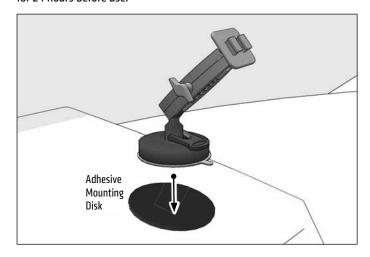
3 Insert tablet by placing it on the two lower legs and pushing down on the spring-loaded bottom of the holder. Loosen adjustment knob to adjust rotation, position, or angle. Retighten to set.



2 Attach Slim-Grip tablet holder by sliding the Dual T-Tabs on the pedestal head into the Dual T-Slots of the holder.



OPTIONAL: For dashboard mounting, use included adhesive disk. Clean surface before applying and let dashboard disk adhesive cure for 24 hours before use.





Safety Precautions

Do not install Arkon products over an air bag cover or within the air bag deployment zone. Arkon Resources, Inc. assumes no responsibility of liability for injury or death as a result of car crashes and/or air bag deployment.

Arkon is not responsible for any damages caused to your vehicle, your device, or yourself due to the installation or use of this mount.



The Mobile Mounting Specialists™

Consumer Hotline: **USA** (800) 841-0884 **INT'L** (626) 254-9005 Monday - Friday 9 am - 5 pm, PST

www.arkon.com Arcadia, CA 91006 USA Designed in USA | Made in Taiwan © Copyright 2016 Arkon Resources, Inc.